Published: May 05, 2013

Research Article Effect of Different Harvest Stages on Nutritional Components of Purple Yam

Jingtian Yang and Yan Shi Dry-land Technology Key Laboratory of Shandong Province in Qingdao Agricultural University, Qingdao, Shandong, 266109, China

Abstract: The effect of different harvest stages on nutritional components of purple yam had been studied in the open field. The results showed that the content of anthocyanins in purple yam turberous root was the highest, while the content of dietary fiber and starch moderate during the first harvest stage; the content of anthocyanins, dietary fiber and starch began to decline during the second harvest stage; the content of all three gained some instead during the third harvest stage and the content of dietary fiber and starch was the highest; the content of β -carotene and selenium in purple yam turberous root was stable during all harvest stages. In summary, the date between September 30th and October 15th which purple yam turberous root containing higher levels of nutrients and is the best harvest stage.

Keywords: Anthocyanins, β-carotene, dietary fiber, purple yam, selenium, starch

INTRODUCTION

Chinese yams, also known as Dioscorea batatas Decne, belong to Dioscorea opposita Thunb which is a perennial or annual straggling herbaceous. Tingling or itching occurs if the slime exuded by yam turberous root touches the skin. Yam is dioecious and cultivated as food or medicinal plant owing to its nutrient-rich cylindrical turberous root. As the origins, China has a long history for cultivating yams. Currently, there are more than 600 varieties all over the world. Some species can nourish lungs and have ancillary effect for chronic enteritis, diabetes and nephropathy. Its high edible value and health value has been widely realized. In addition, it has become a vital export vegetable for both food and medicine in China (China Agricultural Encyclopedia Editors in Chief to Vegetable Roll Editor Committee, 1990) and has been extensively cultivated in the provinces of Zhejiang, Shandong, Guangdong, Fujian, Jiangxi and Taiwan (Chai et al., 1999).

The existing system of Chinese yam classification is still no uniform standard but species. According to relevant research, the species generally is classified into three groups-white flesh, yellowish flesh and purple flesh (Chai *et al.*, 1999). As seen from this, the purple yam is belonging to the third group. The purple yam turberous root is fusiform or cylindrical with tender flesh and puce skin (Zhao *et al.*, 2009), which particularly rich in amino acid-eighteen amino acids include all eight of the essential-as well as containing more dietary fiber than regular (Yu *et al.*, 2010). Besides that, purple yam also has large amount of anthocyanins and selenium which can protect organisms from damage, delay the aging process of the body and strengthen immunity and antimutation by scavenging free radicals and stopping lipid peroxidation after absorbed into the body (Zhao and Zhang, 2005; Wan et al., 2004; Huang et al., 2004). The edible, medicinal and healthy values of purple vam have been approbated by people gradually, which makes purple yam become the most potential choice for Chinese yam cultivation. However, the formation and accumulation of dietary fiber, anthocyanins and selenium partly influenced by environmental factor such as light, temperature and moisture those change with climate particularly after turberous root form in the production. The text included effect of different harvest stages on nutritional components of purple yam, aimed to determine the best harvest stage of purple yam.

MATERIALS AND METHODS

Experiment material and design: Purple yam seed offered by Shandong Weifang Weifeng was Agricultural Products Co., Ltd. in spring 2012 and promoted germination under seed favorable circumstances in April 2012. Planted the seed in trench (depth 0.3 m, wide 0.6 m, space 2 m), in the experimental field at Qingdao Agriculture University (N36.32° E120.39°) in May 2012. Experiment areas were 150 m² (10×15 m) and adopted common ways of cultivation and management. Divided harvest stage into three stages and harvested 5 plants (both aboveground and underground) every turn. The first stage is

Corresponding Author: Yan Shi, Dry-land Technology Key Laboratory of Shandong Province in Qingdao Agricultural University, Qingdao, Shandong, 266109, China

This work is licensed under a Creative Commons Attribution 4.0 International License (URL: http://creativecommons.org/licenses/by/4.0/).

September 30 (Stage 1, S1); the second stage is October 15 (Stage 2, S2); the third stage is October 30 (Stage 3, S3). Cut purple yam up in 0-1 mm thin slice and fixed it at 105°C for 30 min after harvest, then baked to constant heavy. Crushed it by plant mill and refrigerated in zip-lock bags.

Determination project and method: Anthocyanin was measured by extraction method. Dissolved 2.00 g sample in 20 mL ethanol-citric acid mixture (99:1), then extracted it shielded from light for 24 h. Determined it by TU-1810SPC UV spectrophotography after filtering and concentrating.

 β -Carotene was measured by grinding extraction. Added 1.00 g sample, a few of quartz sand and 3 mL absolute alcohol-petroleum ether mixture (1:9) in mortar, grinded and extracted until no yellow. Transferred the extract and 70-80 mL water in separatory funnel, then separated petroleum ether in 25 mL colorimetric tube and brought to volume by absolute alcohol-petroleum ether mixture. Determined it by TU-1810SPC UV spectrophotography.

Selenium was measured by atomic fluorescence spectrometry. Accurately weighted 0.50 g sample and heated it at 160°C until 1 mL left, which was dissolved in 10 mL perchloric acid-nitric acid mixture (1:4). Transferred solution to 25 mL volumetric flask and brought to volume by deionized water and then determined it by AFS-920 atomic fluorescence spectrometry instrument.

Dietary fiber was measured by GB/T 5009.88-2008. Starch was measured by GB/T 5009.9-2008.

RESULTS AND DISCUSSION

Effect of different harvest stages on the content of anthocyanins in purple yam: Figure 1 indicated that the content of anthocyanins in purple yam turberous root reached the highest level during the first harvest stage, which then began to decline during the second harvest stage but increased slightly during the third harvest stage. Probably due to wilting of aboveground and more nutrients had been transferred from the stems and leaves to turberous root during the later period of harvest stage. Figure 2 indicated that as time goes on, the content of anthocyanins in aboveground, which higher than underground, was decreased obviously.

Effect of different harvest stages on the content of β carotene in purple yam: As illustrated in Fig. 3, the content of β -carotene in purple yam turberous root maintained a relatively lower level and displayed initial ascending and then descending tendency which reached the highest during the second harvest stage. Figure 4 showed that the content of β -carotene in aboveground

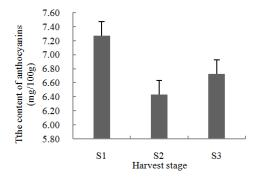


Fig. 1: The content of anthocyanins in turberous root

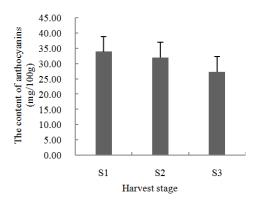


Fig. 2: The content of anthocyanins in aboveground

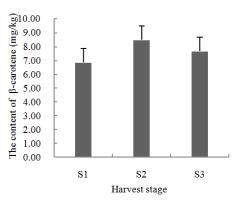


Fig. 3: The content of β -carotene in turberous root

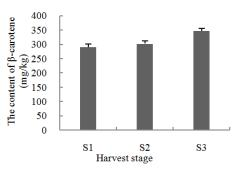
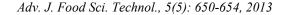


Fig. 4: The content of β -carotene in aboveground



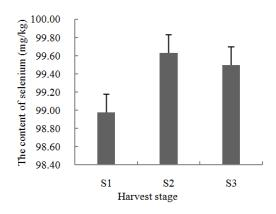


Fig. 5: The content of selenium in turberous root

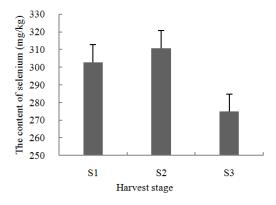


Fig. 6: The content of selenium in aboveground

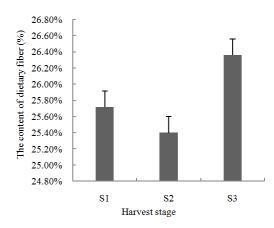


Fig. 7: The content of dietary fiber in turberous root

was as much 40 times as turberous root and appeared a rising trend over time.

Effect of different harvest stages on the content of selenium in purple yam: In Fig. 5, the content of selenium in purple yam turberous root is far more stable than other nutrients and there was no significant difference between every stage. The trend of it increased firstly and then decreased that lowest during

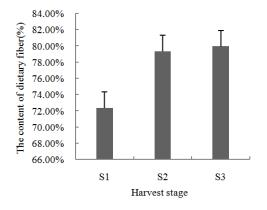


Fig. 8: The content of dietary fiber in aboveground

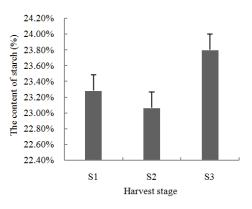


Fig. 9: The content of starch in tube

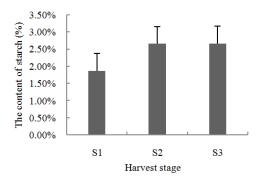


Fig. 10: The content of starch in aboveground

the first harvest stage and reached the highest during the second harvest stage. As showed in Fig. 6, the content of selenium in aboveground had the same trend with turberous root, which may due to wilting of aboveground and decomposition of protein during the later period of harvest stage.

Effect of different harvest stages on the content of dietary fiber in purple yam: In Fig. 7, dietary fiber accounts for more than 25% of turberous root, which achieved the highest during the third harvest stage and had no significant difference with other stage. Figure 8

indicated that the content of dietary fiber in aboveground presented a gradual upward trend, had certain relationship with moisture decrease of aboveground.

Effect of different harvest stages on the content of starch in purple yam: In Fig. 9, the content of starch in turberous root achieved highest during the third harvest stage experienced the process of descending first and then ascending. Illustrate those nutrients in aboveground dissolved and transferred to turberous root for starch biosynthesis during the later period of harvest stage. Figure 10 indicated that the content of starch in aboveground increased uninterrupted, mainly due to moisture decrease and wilting of aboveground.

CONCLUSION

Biosynthesis and accumulation of anthocyanins, mainly controlled by both growth and development of plant, are also subject to internal and external factors. It has been illustrated by research at home and abroad that environmental factors, such as light, temperature and moisture, can modify the biosynthesis of anthocyanins by influence expression of gene of plant actually (Biran and Halevy, 1974; Mori et al., 2005; Islam et al., 2005). Therefore, accumulation of anthocyanins correlatively also reflects effect of environmental factors of different stages on biosynthesis of organic matter of plant. Besides, the content of saccharides of plant also influence the accumulation of anthocyanins, for instance, biosynthesis of anthocyanins can be increased dramatically with sugar (Solfanelli et al., 2006). Consequently, the content of anthocyanins is yet another manifestation of the content of other nutrients such as saccharides. The experimental results showed that the content of anthocyanins in turberous root were decreased at first and later increased. It may due to the alteration of environmental factors, such as light diminishing, temperature decrease and moisture reduction, which were unfavorable for biosynthesis of anthocyanins during the second harvest stage and nutrients transferred from aboveground to turberous root which increased the accumulation of anthocyanins during the third harvest stage.

β-Carotene, contain four pentadiene, is terpenoids which high reactivity for its high unsaturation caused by active chemical property. It has been reported that high temperature easily leads to decomposition of βcarotene (Song *et al.*, 2011). The experimental results showed that β-carotene began to increase during the second harvest stage which temperature reduces. Demonstrated that the increase of β-carotene cause by both the reduction of temperature which slowed decomposition of β-carotene and aboveground moisture decrease continuously in the later period of harvest.

The information available at present showed that the content of selenium in regular yam turberous root is about 0-40 mg/kg (Ye, 2012). The result showed that the content of selenium in purple yam turberous root is as twice as the regular. In addition, Selenoprotein, an essential protein, is selenium in the form of selenocysteine participates in the formation of protein (Huang *et al.*, 2001). The reduction of selenium in both aboveground and turberous root after the second harvest stage illustrated that decomposition of selenoprotein under environmental factors change lead to selenium decrease.

Dietary fiber include cellulose, lignin, waxy, chitin, pectin, β -dextran and oligosaccharide, those are generally divided into two types-soluble dietary fiber and insoluble dietary fiber (Liu *et al.*, 2006). The result showed that the purple yam had the higher nutrition cause of its massive pectin and cellulose was higher than the regular especially in the later period of harvest stage. However, other research showed that yam turberous root starch accounts for 16-20% of fresh weight (Meng and Zhao, 2008). As result showed that purple yam turberous root starch accounts for less than 24% of dry weight, illustrated the content of starch in purple yam was lower than the regular.

As the result showed that the content of anthocyanins, easily destroyed by environmental factors, in purple yam turberous root was highest during the first harvest stage and then reduced to the lowest during the second harvest stage; the content of β carotene and selenium had the same trend, increased in advance then felled, during all harvest stages; the trend of dietary fiber was accord with starch, achieve the highest during the third harvest stage. Compared with regular yam, purple yam contains anthocyanins, βcarotene and selenium which have strong antioxidant capacity. Furthermore, purple yam contains large amount of nutritious and medical element could be used to improve immunity. Consequently, the date between September 30th and October15th is the best harvest stage for more nutritious.

ACKNOWLEDGMENT

Supported by Qingdao Science and Technology Bu reau Program and the Taishan Mountain Scholar Constr uctive Engineering Foundation of Shandong Province.

REFERENCES

- Biran, I. and A.H. Halevy, 1974. Effects of varying light intensities and temperature treatments applied to whole plants, or locally to leaves or flower buds, on growth and pigmenta-tion of 'Baccara' roses. Physiol. Plant, 31(3): 175-179.
- Chai, J., Y. Jianzi, H. Xiaohui, Y. Shujing, J. Lunwei and G. Zhizhong, 1999. A Taxonomical Study on Varietal Resource of Dioscorea Species. Acta Agriculture Universitatis Jiangxiensis, pp: 53-57.

- China Agricultural Encyclopedia Editors in Chief to Vegetable Roll Editor Committee, 1990. Encyclopedia of Chinese Agriculture. Beijing Publishing House, Beijing, pp: 184-185.
- Huang, Z., J. Xiang and G. Baojiang, 2001. Progress in Molecular Biology Research of Selenoproteins. Prog. Biochem. Biophys. 28: 642-645.
- Huang, Z., L. Fannin, Q. Chenliang and W. Yishan, 2004. Effects of Selenium Enriched Yeast on Antioxidative Activities and Immune Functions in Pregnant Dairy Cows. Acta Nutrimenta Sinica, 26(1): 27-30.
- Islam, M.S., M. Jalaluddin, J.O. Garner, M. Yoshimoto and O. Ya-Makawa, 2005. Artificial shading and temperature in-fluence on anthocyanin compositions in sweetpotatoleaves. Hort. Sci., pp: 176-180.
- Liu, C., L. Ziling, L. Ruihong, T. Zongcai and L. Wei, 2006. The application actuality and physiological function of dietary fiber. Food Res. Dev., pp: 122-125.
- Meng, X. and G. Zhao, 2008. Study on properties and applications o f yam (*Dioscorea alata*) starch. Sci. Technol. Food Ind., pp: 292-294.
- Mori, K., S. Sugaya and H. Gemma, 2005. Decreased anthocyanin biosynthesis in grape berries grown under elevated night temperature condition. Sci. Hortic., 105(3): 319-330.

- Solfanelli, C., A. Poggi, E. Loreti, A. Alpi and P. Perata, 2006. Sucrose-specific induction of the anthocyanin biosyntheticpathway in Arabidopsis. Plant Physiol., 40(2): 637-646.
- Song, J., D. Li and C. Liu, 2011. Effect of temperatures on β-carotene and color in sweet corn puree. Jiangsu J. Agric. Sci., pp: 863-867.
- Wan, M., M. KangSen, M. HongMing, X. Wei and L. Zhiguo, 2004. Effects of dietary selenium and vitamin E on antioxidant enzyme activities in abalone, haliotis discus hannaiino. Acta Hydro. Blologica Sinica, 5: 496-503.
- Ye, J., 2012. Simultaneous determination of as and se in Chinese yam samples by co-precipitation-hydrid genevation-atomic fluorescence spectrometry. J. Analyt. Sci., 28(5): 731-733.
- Yu, D., L. Yuewei, C. Guixing, F. Zhongxiang, Y. Xingqian and X. Hefa, 2010. Analysis of the nutritional components of purple yam. Acta Nutrimenta Sinica, 32(2): 190-192.
- Zhao, Y. and H. Zhang 2005. Current situation and investigation of anthocyanidin and its progressive trend. J. Anhui Agric. Sci., 33: 904-905, 907.
- Zhao, D., T. Jun, L. Jing, S. Xinmin, Z. Zhilin and Z. Yungang, 2009. Introduction and standardized cultivation techniques of purple yam in xuzhou area. Acta Agriculture Jiangxiensis, pp: 78-79.